### Refer to Renal Transplant

Rhia Fernandez
Lead Nurse for Renal Transplant Services
St George's University Hospitals NHS Foundation
Trust

#### Background

- SLRCA (now LKN) and KQuIP are working together to improve the transplant work up process
- ► Electronic referral systems between members of the multidisciplinary team may reduce delays (Kidney Transplantation Work up: Pitfalls and Ways to Improve)
- SGH negotiated with the Lead Consultant Surgeon that no PTA referral needed
- Refer to Renal Transplant went live on iCLIP 11th May 2021

## Update since the last Clinical Governance July 2021:

- 20<sup>th</sup> Oct 2021 presented on Cerner Millennium Nephrology model meeting in relation to the merging of 2 renal units (SGH/ESTH)
- Worked closely with Information Analyst to get reports on Tableau
- January 2022 Refer to Renal Transplant Reports are available on Tableau

# Tableau: Refer to Renal Transplant

#### 5 REPORTS PLUS THE REPORT GUIDE

Referrals: Pre-Dialysis Clinics

Referrals: PD and HD

Cardiac Risk Assessments

Waiting times

Patient List

UPDATED EVERYDAY AT 10AM

EASILY ACCESSIBLE FOR DATA COLLECTION AND AUDIT

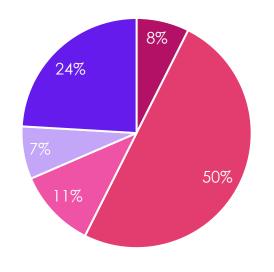
CAN BE ADDED ONTO YOUR TABLEAU FAVOURITES

#### Link to Tableau

http://stg1tableau01/#/site/L/views/LandingPage\_0/LandingPage?:iid=2

#### Referral received: May 2021 - Feb 2022

9 months referral received 58 - 4 rejected = **54 Accepted** 



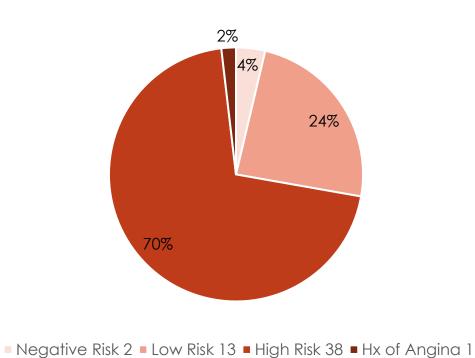
Gen Neph 4AKCC (SGH & KH) 27Transplant 6PD 4HD 13

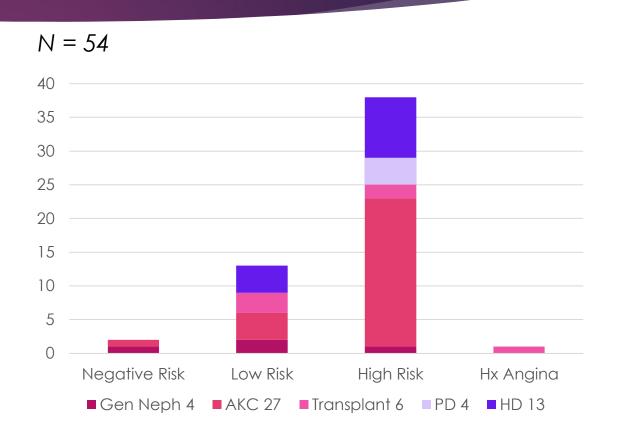
Pre-dialysis referrals = 69%

Mean eGFR 13.5

Estimated start RRT within 6 months = 51.4%

#### Cardiac Risk Assessment





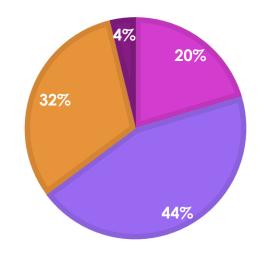
#### Waiting time

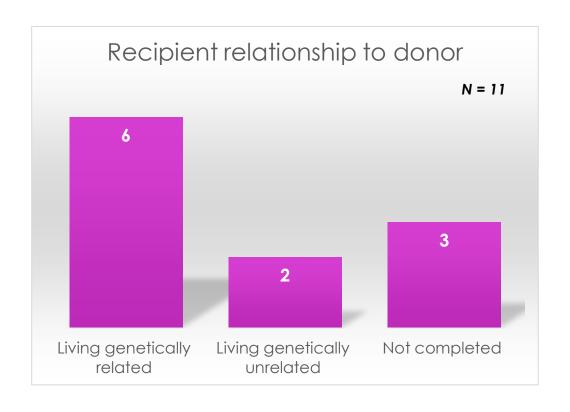
Calendar days	Minimum	Maximum	Mean
Referral date to Referral decision	0	22	3.75
Referral decision to PTA date	39	143	95.92
Referral date to PTA date	42	146	98.27

#### Potential living donors

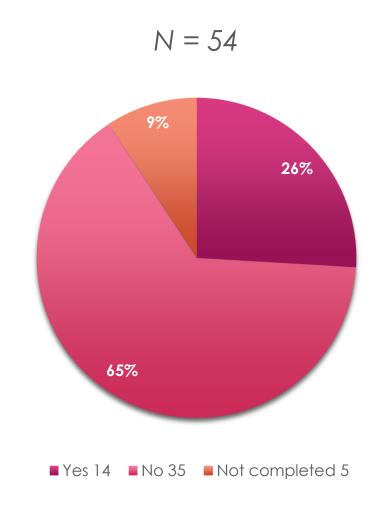


■Yes 11 ■No 24 ■To be confirmed 17 ■Not completed 2





Was the Transplant Coordinators numbers given to the patient?



#### Summary

- Refer to Renal transplant reports are easily accessible on Tableau
- Excellent for data collection and Audit
- 58 patients referred for work up (54 accepted) within 9 months
- 72% patients are high cardiovascular risk
- 68.5% patients are pre-dialysis (50% are from AKCC)
- Work up completed an average of 14 weeks (Referral to PTA)
- 20% of patients have known potential living donors
- 26% of patients were given the contact numbers of the Transplant Coordinators
- Referrers need to complete as much info to get more accurate data
- To improve the numbers of referrers giving out the contact details of the LD coordinator
- More detailed audit with a full year data